

SPERO QT® LT

Rapid-Wide-Field Mid-IR Microscopy

The Spero-QT® remains the highest-performance and most versatile infrared microscopy platform available. Powered by Daylight's award-winning quantum cascade laser (QCL) technology, the small desktop sized instrument uses a propietary wide-field, low-noise imaging architecture to enable real-time spectroscopic analysis for a range of PHarmaceutical, Materials and Life Sciences applications. The Spero-QT is equipped with a high-precision automated sample stage which accomodates as many as three standard microscope slides. Finally, a large sample compartment area makes the Spero-QT compatible with a variety of microfluidic devices and accesories.

Our latest model, Spero-LT, has been economically configured

to get the most of your research for a lower cost. With all of the same high-performance specifications in speed and resolutions as the Spero-QT, this is a great solution for tight budgets.

INSTANTEOUS RESULTS IN LIVE MODE

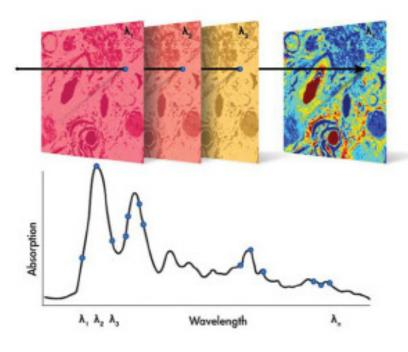
Produces hyperspectral data cubes in seconds and also supports live discrete-frequency imaging, eliminating standard, time-consuming workflow steps to acquire data.



INFRARED MICROSCOPY WILL NEVER BE THE SAME

APPLICATIONS

- Tissue analysis
- · Live cell imaging
- · Liquid and microfluidic analysis
- · Chemical reaction monitoring
- · Polymer science
- · Plasmonics and metamaterials
- · Materials inspection
- Tablet API mapping
- · Protein analysis
- Forensics



A high-resolution spectrum is collected simultaneously at every image pixel position (230,400 pixels per FOV) in about 35 seconds/

CONFIGURATIONS

COM TOOKA I TONG		
IMAGING MODES	SPERO-QT 340	SPERO-LT 340
IR Reflection	Х	
IR Transmission	Χ	X
Visible	X	
Mosaic Stitching	Х	X
Hypercube Collection	Х	X
High Resolution IR Objective (0.7 NA)	Х	
Wide-Field IR Objective (0.3 NA)	X	X

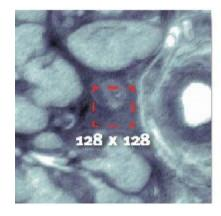
SPECIFICATIONS

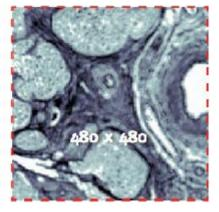
IMAGING MODES	HIGH-RESOLUTION IR (0.7 NA) ¹	WIDE-FIELD IR (0.3 NA)	
Wavelength Range	Standard Configuration: 1800 cm ⁻¹ to 950 cm ⁻¹ Other wavelength range options available between 2300 cm ⁻¹ and 800 cm ⁻¹ - Please inquire.		
Image Cube Acquisition Time	$950\text{-}1800~\text{cm}^{\text{-}1},2~\text{cm}^{\text{-}1}\text{steps}$ (426 steps) in less than 45 seconds		
Image Pixel Size	1.3 µm (0.7 NA)	4.3 μm (0.3 NA)	
Diffraction-Limited Spatial Resolution	< 5 μm @ λ = 5.5 μm	< 12 μm @ λ = 5.5 μm	
Numerical Aperture	0.7	0.3	
Spectral Step Size	Variable, down to 2 cm ⁻¹		
Noise Performance	< 1 mAU per scan ⁴		
Working Distance	> 5 mm	> 25 mm	
Field of View (FOV)	650 μm × 650 μm (0.7 NA)	2 mm × 2 mm (0.3 NA)	

The information in this data sheet is to the best of our knowledge, accurate as of the date of issue. Leonardo DRS, Inc. reserves the right to change this information without notice. Nothing herein shall be deemed to create any warranty, expressed or implied. Copyright Leonardo DRS, Inc. 2024 All Rights Reserved.



FIELD OF VIEW







With a 128 × 128FPA FTIR, it would require 16 fields of view to cover an area similar to a single field of view of the Spero-QT

FPA FTIR

QCL-IR

1.1 µm pixel

1.3 µm pixel

STAGE

Stage Travel X	> 75 mm ^[3]
Stage Travel Y	> 50 mm ^[3]
Stage Travel Z	> 10 mm
Stage Repeatability	< 1 µm (X,Y)

¹Reflection mode not included in standard configuration of Spero-LT

UPGRADE OPTIONS

Stage Repeatability	< 1 µm (X,Y)
Stage Travel Z	> 10 mm
Stage Travel Y	> 50 mm ^[3]
Stage Travel X	> 75 mm ^[3]



INVISIBLE LASER RADIATION
AVOID EXPOSURE TO THE BEAM
CLASS 3B LASER PRODUCT

COMPLIES WITH 21 CFR 1040.10 AND 1040.11 EXCEPT FOR DEVIATIONS PURSUANT TO LASER NOTICE NO. 50, DATED JUNE 24, 2007. COMPLIES WITH IEC 60825-01

The author is responsible for including the correct disclaimers for each product. The information in this data sheet is to the best of our knowledge, accurate as of the date of issue. Leonardo DRS, Inc. reserves the right to change this information without notice. Nothing herein shall be deemed to create any warranty, expressed or implied. Copyright Leonardo DRS, Inc. 2024 All Rights Reserved.

DRS Daylight Solutoins 16465 Via Esprillo San Diego, CA 92127 T+1858 432 7500 dls-info@drs.com

SOLUTIONS W

 $^{^2\}mbox{High-Resolution IR}$ Objective and visible objective not included in standard configuration of Spero-LT

³Customizable up to 100 mm

⁴As measured per standard Spero acceptance test protocol; Decadic Absorbance Value Note: Dry gas purge recommended. Please contact us for installation recommendations.